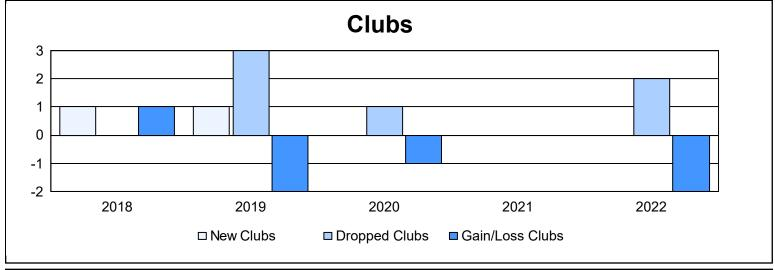
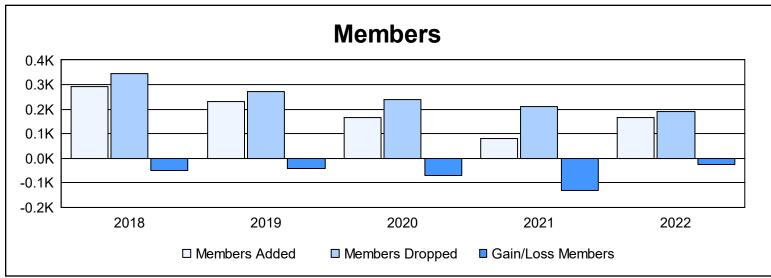
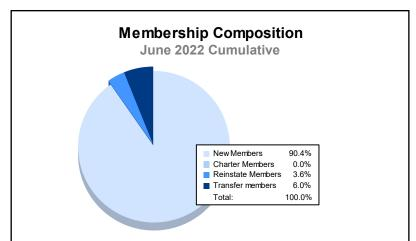
District 2 A2

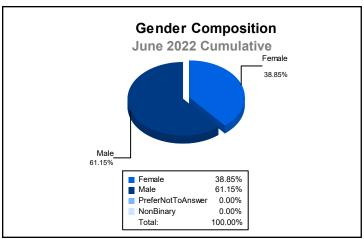
As of June 2022 Cumulative

Year	New Clubs	Dropped Clubs	Gain/ Loss Clubs	New Members	Charter Members	Reinstate Members	Transfer Members	Total Member Added	Total Members Dropped	Gain/ Loss Members
2017-2018	1	0	1	238	35	2	18	293	343	-50
2018-2019	1	3	-2	200	21	3	5	229	271	-42
2019-2020	0	1	-1	142	6	6	11	165	237	-72
2020-2021	0	0	0	66	3	6	6	81	211	-130
2021-2022	0	2	-2	150	0	6	10	166	192	-26
Average	0	1	-1	159	13	5	10	187	251	-64









MBR0065 Page 2 of 2 6/8/2023 7:56:21AM